Educational Master Plan 2015 – 2021

Objectives Development



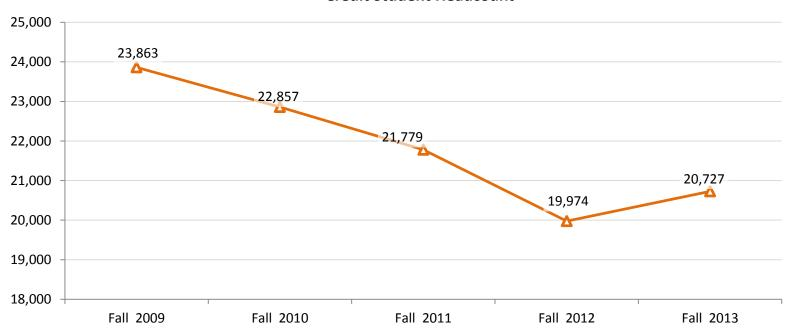
Data & Planning Assumption Review





Credit Student Headcount

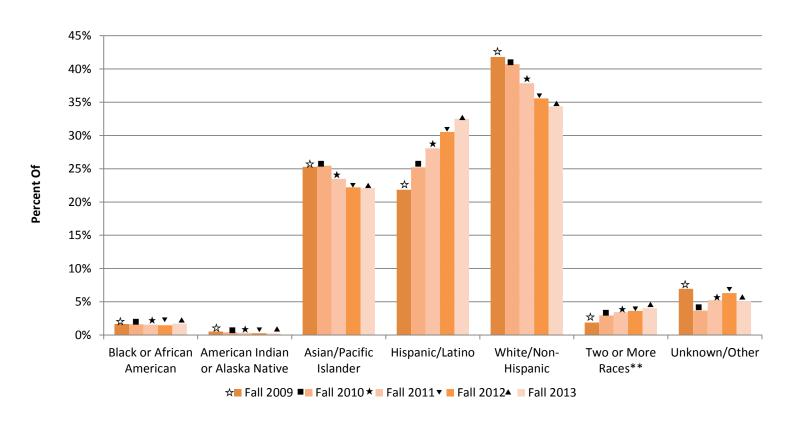
Credit Student Headcount





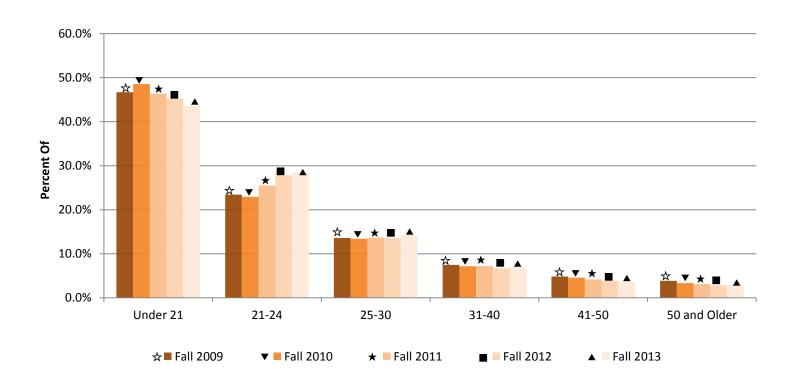
Orange Coast College

Student Ethnicity



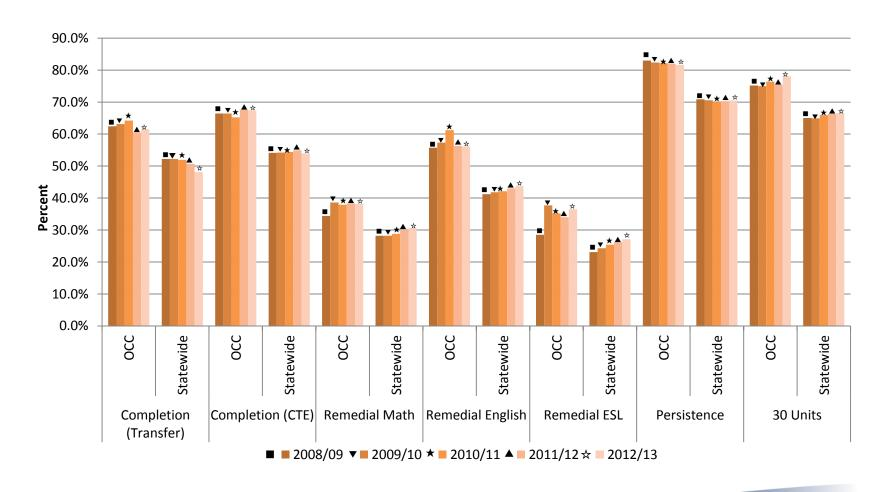


Students by Age Group





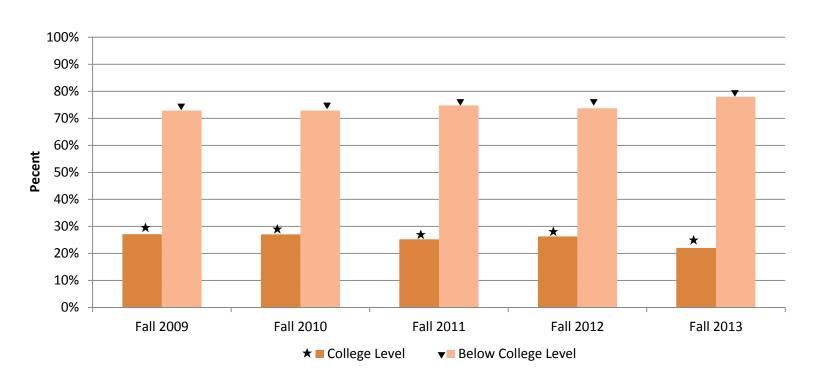
Student Success Scorecard





Orange Coast College

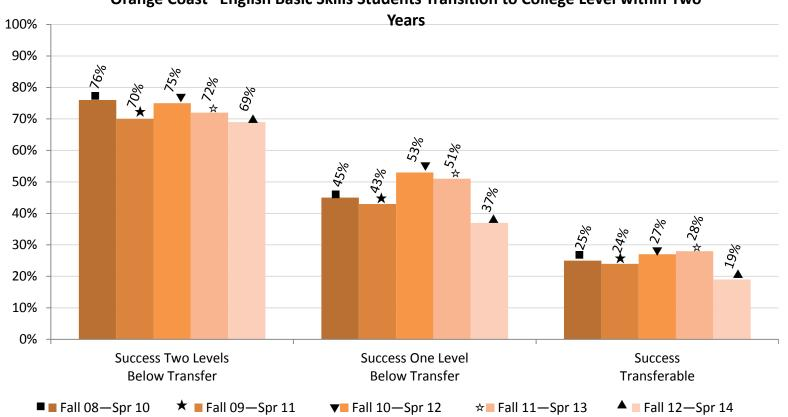
Percentage of Students Eligible for College Level Coursework in All Subjects





Student Progression Through Basic Skills - English

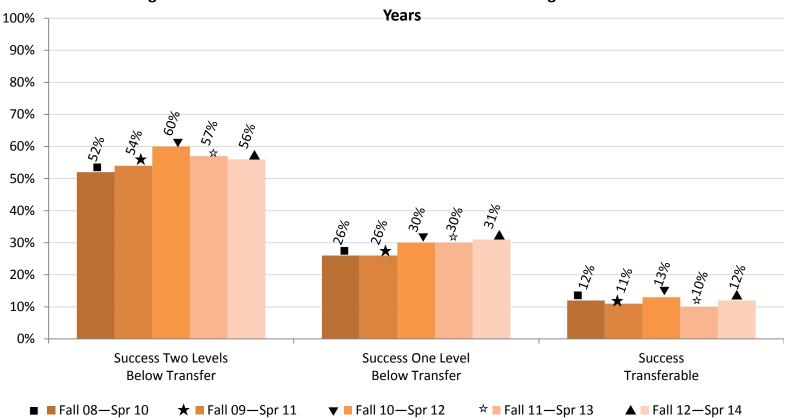






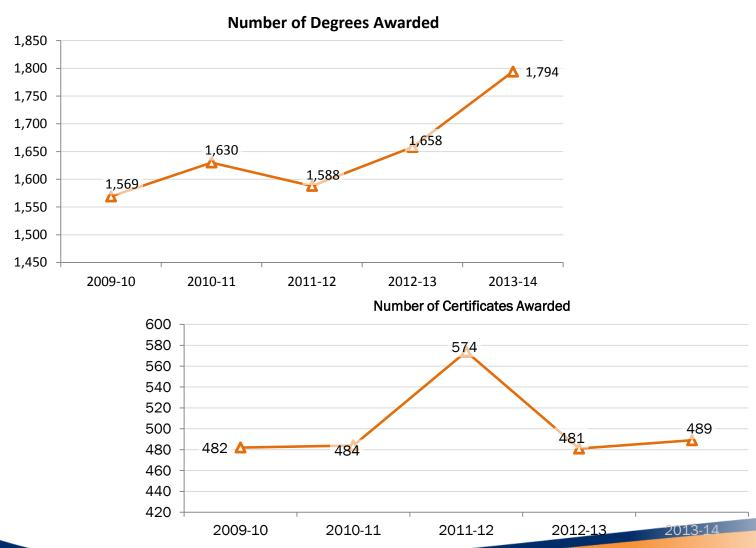
Student Progression Through Basic Skills - Math







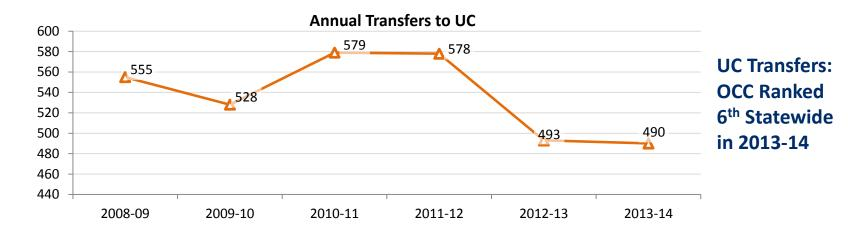
Number of Degrees and Certificates Awarded



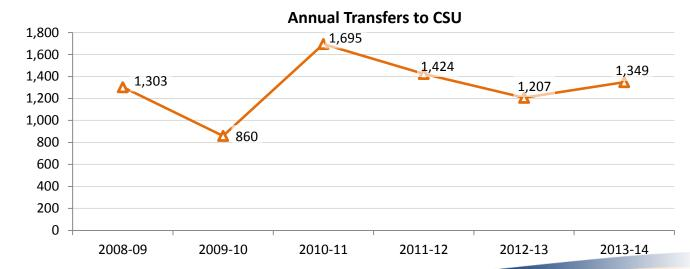


Orange Coast College

Number of Annual Transfers to CSU and UC

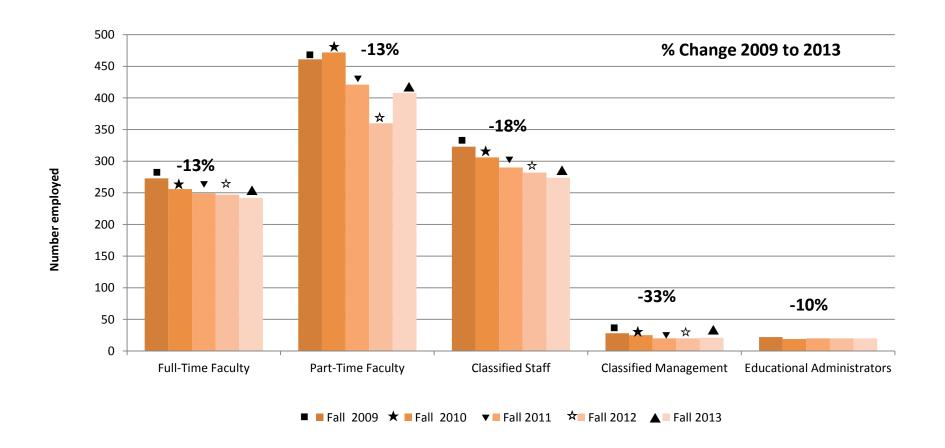


CSU Transfers: OCC Ranked 3rd Statewide in 2013-14





OCC Employee Trends





OCC Employee Ethnicity

- Majority of employees are White/Non-Hispanic (~65%)
- Hispanic (16%) and Asian (13%) next largest groups
- Proportion of minorities among classified staff was typically twice that of full time faculty and administrators/managers
- Employee demographics do not reflect increasingly diverse student demographics



Planning Assumptions – Long Term

 Strengthen & expand relationships with the community (e.g., programs to meet community needs, outreach, etc.)

 Support & promote student success through scheduling, counseling, supplemental services, and innovative learning models



Planning Assumptions – Long Term (Cont.)

- Support OCC's diverse students (e.g., military, international, underrepresented groups) through targeted services
- Continue forward-thinking technology solutions (e.g., remote computer access) and training
- Maximize effectiveness of campus processes (planning, scheduling, communication, budgeting, participatory governance, energy/resource consumption)



Planning Assumptions – Long Term (Cont.)

 Promote OCC as an excellent college to students, faculty and staff (recruitment)

Maintain and improve employee morale & participation through structured opportunities & continue to support professional development



Planning Assumptions – Short Term

- Budget/Finance: State support stabilized but based on meeting growth targets
- Human Resources: FT faculty growth of 2% over FON, possible new categorical positions (SSSP)
- Professional Development: Increased \$
- Facilities: Continued construction & renovation & increased sustainable efforts (Measure M)
- Technology: Enhancing & expanding systems (Banner, WiFi, Virtual Desktop Interface)

